

First Steps - Download the required forms

Garda Vetting ID Validation Form - Required for all applications

NVB 1 Garda Vetting Application Form - Required for all applications

 NVB 3 Garda Vetting Application Form - Only for Parental Consent (Applicants who are 16 and 17 years of age)

• The web address below will take you to the FAI website where the above forms can be found. Available in MS Word or PDF.

www.fai.ie/domestic/safeguarding/garda-vetting



A guide to completing the required documents

Proof of identification


• You will require two forms of ID – Have these ready



Photo Identification

8

Proof of Address



All contact will be through Email

See section 3 for a list of Authorised People

FAI Proof of Identification for Garda Vetting

Before we can process your Garda Vetting Invitation Form, it is a Garda Vetting requirement that you complete an Identification Check. This form MUST be signed by an Authorised person in Section 2. This form along with COPIES OF YOUR ID and your fully completed Garda Vetting Invitation Form should be uploaded to FAI Child Welfare & Safeguarding department at https://www.fai.ie/domestic/safeguarding/garda-vetting

Section 1 [to be completed by Applicant]- ALL FIELDS ARE MANDATORY

FORM WILL BE RETURNED IF INCOMPLETE

Identification Details (to be verified by an Authorised Person)
Full Name:

Current Address:

Date of Birth:

Email: Phone No:

Club:

League:

National Body and/or Provincial Association:

Section 2 [to be signed by an Authorised Person]

I have checked the identity of the applicant in the attached Garda Vetting Invitation Form against the original documents provided by the applicant to me. I have marked these on page 2 and I confirm that this is the person applying for Garda Vetting. I have informed the applicant that this information will be passed to the FAI and they have agreed to share their personal information with the FAI and appropriate, relevant organisations.

Name:

Signed:

Role [See section 3]:

Club [if applicable]:

League [if applicable]

National Body [if applicable]:

Provincial Association [ifapplicable]:

Complete the form in full including the football club you are intending to work with

If you do not have a Football Club or League then please explain the reason for your application here.

childwelfare@fai.ie

Your identity
must be
verified by an a
Authorised
Person



Section 3 [gather your original documents to a minimum value of 100 points, see list below]

The following Authorised Persons may verify applicant's identification and sign this form:

- Chairman [Designated Liaison Person]
- Children's Officer
- Secretary
- FAI Staff
- If not a member of the FAI, the Authorised person may be one of the following: Garda I School Principal I Doctor I Solicitor I Barrister I
- Commissioner for Oaths

ORIGINAL ID PROOFING MUST BE VERIFIED, IN PERSON, BY AN AUTHORISED PERSON

WARNING: It is an offence to knowingly make a false statement for the purpose of obtaining or enabling another person to obtain a Disclosure.

Section 4- Identification:

In order to establish your identity for vetting purposes, an individual <u>must</u> provide documentary proof of **each** of the following:

- · Valid Photographic ID to include name and date of birth
- Evidence of current address. (Statements from store cards/catalogue companies or Mobile phone bills are not acceptable)

Please note the following:

- Evidence of address provided must be dated within 6 months of the date of application
- The name on the photo ID must match the name on your proof of address.
- There is no requirement on any individual to produce any specific document to prove their identity.

The identification documents you intend to submit must score a minimum of 100 points



A List of Acceptable Documents (100 points Minimum required)		
Identification	Score	Tick
Irish driving licence or learner permit (new credit card format)	80	
Irish Public Services Card (Please note that an organisation can only request or accept the PSC if	80	
it is a specified body under Schedule 5 of the Social Welfare Consolidation Act 2005 (as amended).)	80	
Passport (from country of citizenship)	70	
Irish certificate of naturalisation	50	
Birth certificate	50	
Garda National Immigration Bureau (GNIB) card	50	
National Identity Card for EU/EEA/Swiss citizens	50	
Irish driving licence or learner permit (old paper format)	40	
Employment ID		
ID card issued by employer (with name and address)	35	
ID card issued by employer (name only)	25	
Letter from employer (within last two years)		
Confirming name and address	35	
P60, P45 or Payslip (with home address)	35	
Utility bill e.g. gas, electricity, television, broadband (must be less than 6 months old. Printed online bills are acceptable. Mobile phone bills are not acceptable)	35	
Public services card/social services card/medical card	25	
With photograph	40	
Bank/Building Society/Credit Union statement	35	
Credit/debit cards/passbooks (only one per institution)	25	
National age card (issued by An Garda Síochána)	25	
Membership card		
Club, union or trade, professional bodies	25	
Educational institution	25	
Correspondence		
From an educational institution/SUSI/CAO	20	
From an insurance company regarding an active policy	20	
From a bank/credit union or government body or state agency	20	
Children under 18 years (any one of the following)		
Birth certificate	100	
Passport	100	
 Written statement by a principal confirming attendance at educational institution on a letter head of that institution 	100	
Recent arrival in Ireland (less than 6 weeks)		
Passport	100	
Vetting Subject is unable to achieve 100 points**		
Affidavit witnessed by a Commissioner for Oaths	100	<u> </u>
TOTAL		

Examples

An Irish driving licence (Photo ID) with a utility bill would be 80 +35 = 115 points

Or for person under 18 years a Passport would amount to 100 points (Only one document required)

Garda Vetting Invitation Form – NVB1

Note - If this is a child's applicant, then the parent or guardian contact details are required here

State the role you are being vetted for

Give consent sign and date



FAI Ref:

Form NVB 1 Vetting Invitation

Section 1 - Personal Information

Under Sec 26(b) of the National Vetting Bureau (Children and Vulnerable Persons) Acts 2012 to 2016, it is an offence to make a false statement for the purpose of obtaining a vetting disclosure.

Forename(s):														
Middle Name:														
Surname:														
Date Of Birth:		/		/										

Email address:														
Contact number:														
Role Being Vetted	For	r:												
														$\overline{}$

urrent Address:

Current A	uuie	55.													
Line 1:															
Line 2:															
Line 3:															
Line 4:															
Line 5:															
Eircode/Po	ostco	ode:													

Section 2 - Additional Information

_	
Name Of Organisation	

I have provided documentation to validate my identity as required <u>and</u> I consent to the making of this application and to the disclosure of information by the National Vetting Bureau to the Liaison Person pursuant to Section 13(4)(e) National Vetting Bureau (Children and Vulnerable Persons) Acts 2012 to 2016.

(Please tick the box to give consent)

<u>pplicant's</u>		D	ate:					
Signature				/				_
				•				

For further guidance follow the guidelines attached to this form

The name of the football club

Must be within 6 months of the date of your application

The child's applicant name

The parent or guardian details

Sign and date the form

AN GARDA SÍOCHÁNA

Parent/Guardian Signature:



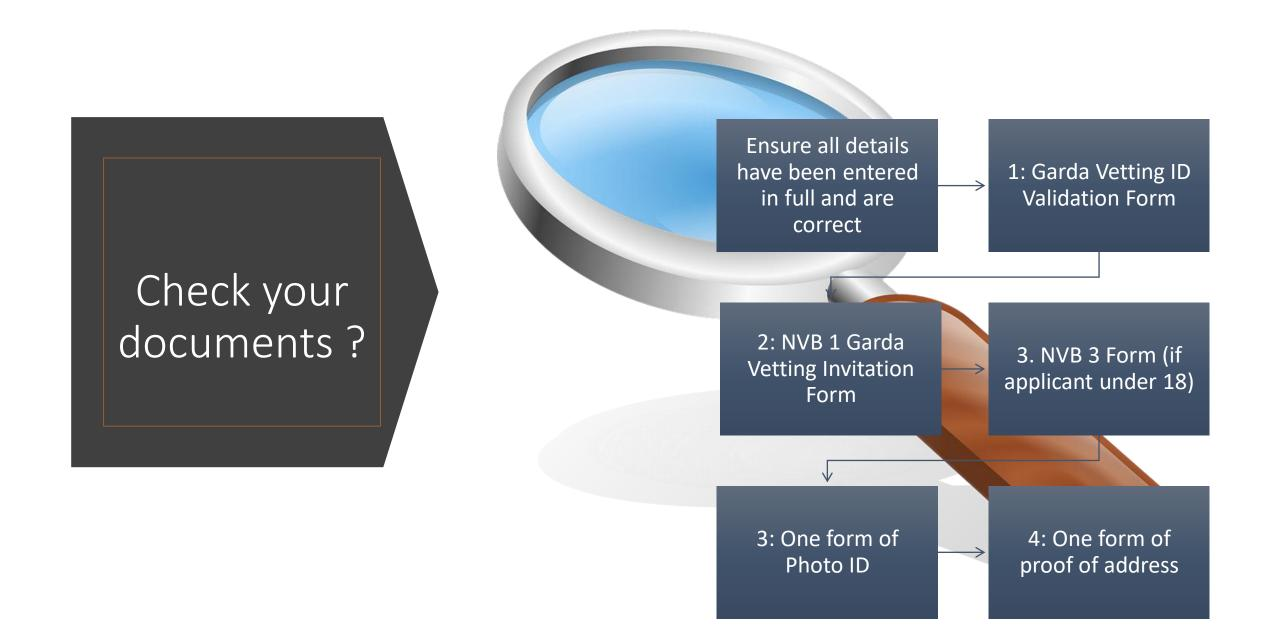
NATIONAL VETTING BUREAU

PARENT/GUARDIAN CONSENT FORM (NVB 3)

Forename(s):																									
Surname:																									
Date Of Birth:	D	D	/	M	M	/	Y	Y	Y	Y															
Parent/Guard	liar	ı D	etai	ils																					
Under Sec 26(t an offence to m																				s 20	12 t	to 20	016,	it is	5
Forename(s):																									
Surname:								Г																	
surname:			ı																						
L	app	lica	nt:	<u> </u>			•						1	Fath	er:		N	loth	er:		·	Gua	rdia	n:	
Relationship to :	app	lica	nt:	<u> </u>		•	•						1	Fath	er:		M	loth	er:		•	Gua	rdiai	n:	
Relationship to	арр	lica	nt:	<u>. </u>	Т		T	T	Π		Ι	T	1	Fath	er:		N	loth	er:		Г [•]	Gua	rdia	n:	
Relationship to	арр	lica	nt:	F	F	<u> </u>	_ 							Fath	er:		N	loth	er:			Gua	rdia	n:	_
Relationship to Address:	арр	lica	nt:											Fath	er:		N	Ioth	er:			Gua	rdia	n:	L
Relationship to Address: Line 1: Line 2:	арр	lica	nt:											Fath	er:		N	loth	er:			Gua	rdiai	n: [
Address: Line 1: Line 2: Line 3:	арр	lica	nt:											Fath	er:		N	loth	er:			Gua	rdia	n:	
Relationship to Address: Line 1: Line 2: Line 3: Line 4:		lica	nt:											Fath	er:		M	loth	er:			Gua	rdia	n:	
Relationship to Address: Line 1: Line 2: Line 3: Line 4: Line 5:		lica	nt:											Fath	er:		M	loth	er:			Gua	rdia	n:	

Date:

D D





Next Steps -The Online Application

- All completed applications must now be submitted online - postal applications will no longer be accepted.
- Ensure the Vetting Identification form has been signed by an Authorised Person, who has validated your identity.
- The NVB 1 form must include your Email address for contact throughout this process.
- The NVB 3 form is only required for applicants who are 16 or 17 years of age.

Anyone who works or volunteers with children or vulnerable persons must be Garda Vetted.

Online Garda Vetting applications

Event organizer Football Association of Ireland

Event number 21-Z-00039

Begin 31/12/2021

End 31/12/2021

Registration by unknown
Booking status unknown

Requirements Please register and complete the details requested. Please ensure it is the applicant's details which have been entered. Please then upload fully

completed forms along with two forms of ID, one photo ID and one proof of current address. Please note electronic signatures are accept but not typed names as signatures.. (Max of 3 documents can be uploaded to FAI Net: Upload 2 forms of ID on one doo) Upload 1: Garda Vetting ID Validation Form (with Section 2 completed) Upload 2: NVB 1 Garda Vetting Invitation Form (plus NVB 3 if applicant under 18) (Please ensure the consent box is ticked) Upload 3: Two forms of ID (One Photo ID & One proof of current address) Once the application has been received The FAI Child Welfare and Safeguarding Department will check the application form and aim to process it within one to two weeks receipt. If the application form is correctly completed with the correct identification attached, you should receive an email with a link from the National Vetting Bureau to the second part of the process. Please note this email link will expired within a month of receipt if it is not activated and completed. The email link will be sent to the email address you provided on the form. Please check also your email spam folder. If there is an error with your application form, The FAI Child Welfare and Safeguarding Department will email it directly back to you and it will not be processed. All errors will need to be corrected and the form upload again in full. The FAI Child Welfare and Safeguarding Department cannot accept application forms or parts of application forms via email. Once your application has completed the full process you will receive an email from the FAI Child Welfare and Safeguarding Department containing your Garda Vetting Completion Letter. All details of the Garda Vetting process can be found in Section 10 of the Child Welfare and Safeguarding policy: https://www.fai.ie/domestic/safeguarding/fai-child-welfare-policy

Contents

Goals

Target group

Note Method

Event location

FAI HQ - Dublin, National Sports Campus, Abbotstown, D15 X8PD Dublin 15

Contact person Child Welfare And Safeguarding, Email: childwelfare@fai.ie

Back

Link to this page

Register

Event Calendar - Event Calendar (fainet.ie)

Completed Forms and Uploading

The portal front screen -Further guidance is given here click on register to start the online registration process.

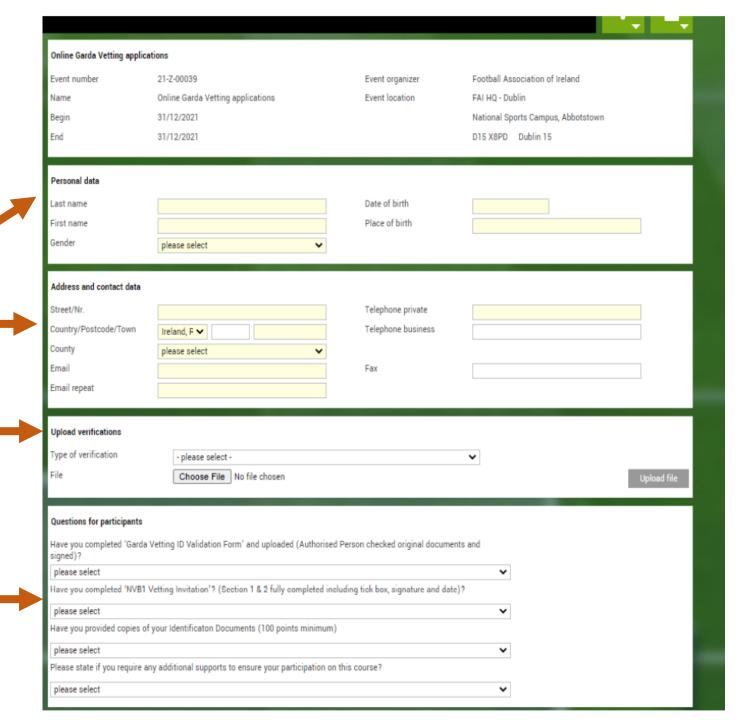
Click on the link here (which can be found on the accompanying PDF document) which will take you to the FAI portal to upload and submit your documents.

Registration and upload continued....

The applicants details with full postal address are required

Upload a maximum of 4 forms, Vetting ID, NVB and Identification Documents.

Complete check list questionnaire and submit to complete your vetting registration.



FAI Garda Vetting - Final Steps

- Your application will be checked by the FAI and if there are any errors the forms will be returned to you for correction and resubmission through the FAI Portal.
- If the forms are correct, then you your details will be entered onto the National Vetting Bureau evetting system.
- You will then receive an Email from the National Vetting Bureau inviting you to the second stage of the process.

Click on the link - Remember you only have 30-days to complete this stage of the application



Dear

This is your vetting application which you have consented to and submitted through Football Association of Ireland FAI. The application tracking number is FAI001-20210514-01134.

Vetting Checklist

Please ensure you have the following information readily available;

- List of names that you are also known as i.e. maiden name, married name, name change on divorce/separation, name change by deed poll, nickname or name you are commonly known as other
 than the name on your birth certificate.
- Previous addresses since birth.
- Passport Number (where applicable)
- The following information is required in relation to a criminal record, court date, court name, offence and court outcome.

This application will expire in 30 days or on 13/06/2021.

To continue with the vetting process, please use the link below to access your vetting application.

Click here to complete application.

If you experience any difficulties completing the application or if you have any queries, please contact Football Association of Ireland FAI at vetting@fai.ie. To view Frequently Asked Questions click here.

You can track the progress of your application here. Click here to track your application

Regards

Track your progress

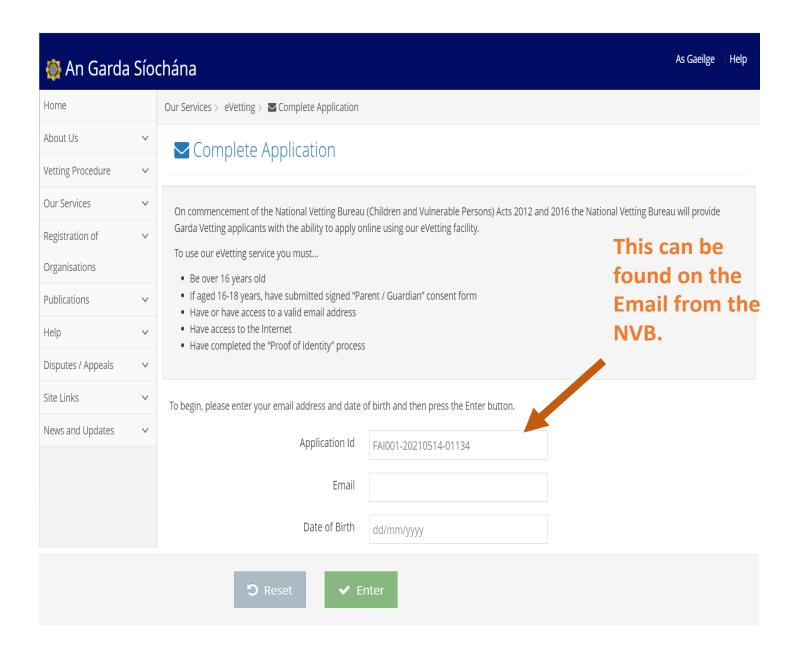
Have this

ready

information

The National Vetting Bureau

NVB e-vetting service front screen



Anyone who works or volunteers with children or vulnerable persons must be Garda Vetted.

Completion of the process

- You will receive a further Email from the NVB, stating the application has been completed and a disclosure has been passed to the FAI.
- The FAI will then contact you by Email with the outcome of your vetting application.
- If your application is accepted then your vetting status will be valid for a period of 3 years.
- If your vetting application need to complete further step then the FAI will contact you detailing the next steps in the process.
- Full details on all the steps and guidance on who should complete Garda Vetting can be found in Section 10 of the Child Welfare and Safeguarding policy.



, /

19th May 2021

Garda Ref:20210514-01134 FAI Ref

FAI Ref: 21-B1FS Letter Expires: May 2024

Re: Garda Vetting Application

Dear Trevor,

We refer to your Garda vetting application to the Football Association of Ireland ('the FAI'). Please be advised that your application has now been processed by the Garda Central Vetting Unit which we have fully reviewed. Having considered all information, your vetting application has been accepted. Please note the Garda Vetting letter from the FAI is not an approval letter to work with children. Therefore, if an Affiliated Member takes on a person to work with children, it is the responsibility of the Affiliated Member to ensure they are suitable. Garda vetting is not a substitute for safe recruitment but provides another element in determining a person's suitability to work with children. The FAI recommends that Affiliated

If there are any questions please contact the FAI at childwelfare@fai.ie